

Diamond

	Origin			Lifetime
MW	Taiwa	EDISO	TIWA	50000
	n	N	N	

Product Description

Diamond is a LED movable down light in different directions that provides high performance for commercial and residential applications. Diamond delivers higher efficacy and longer life

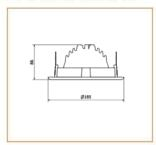
Basic Data

Material	Die Cast Aluminum
Finishing	Electrostatic Painting
Optics	
Weight	954 gm
IP	54
IK	08
Suspension	Ceiling Recessed
Additional Data	

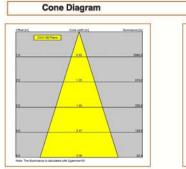
Specifications


Art No.	WAT	CCT	CRI	LED	Angl	e TL	Ø	
73100-PL-	15	3000	80	1	45	783	157	
73105-PL-	15	5000	80	1	45	810	157	

Dimensions



Light Distribution





All Luminaries are electrical tested & protection tested according to the standard (IEC 598)